

## PRESCRIPTION DRUG COSTS: BY THE NUMBERS



The 0.4 percent increase in 2017 marked the slowest rate of growth in prescription drug spending since 2012...

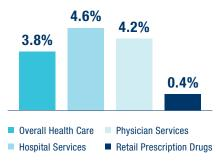
— Centers for Medicare & Medicaid Services, December 2018



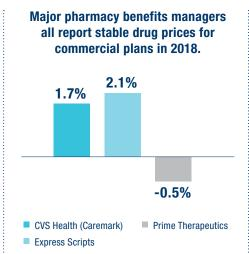


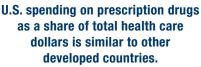
# Spending on Prescription Medicines Remains Stable

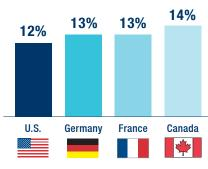
Drug spending growth slower than other health care services in 2017.



Source: Centers for Medicare & Medicaid Services, December 2018





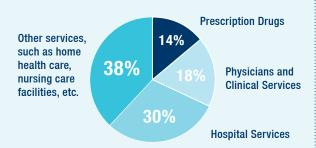


Source: OECD estimates of retail prescription drug spending, 2015



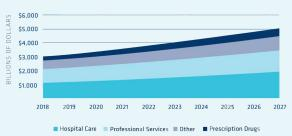
# Prescription Drugs Are Not the Primary Drivers of Health Care Spending

For every \$1 spent on health care in the U.S., just 14¢ is spent on prescription drugs.



Source: BIO Analysis of Altarum Institute data, December 2018; Prescription drugs include both retail & physician-administered drugs The drivers of health care spending are payments to hospitals and doctors, which are expected to grow by \$1.4 trillion over the next decade — nearly six times greater than the growth in prescription drug spending.

#### **Projected National Health Care Spending**



Note: Some physician-administered drugs are included in hospital and physician spending, which today is 3–5% of national health spending.

Source: CMS, National Health Expenditure Projections 2018–2027





### The Role of Competition and Low-Cost Generic Drugs in the Health Care System

Generic Share of Total Prescriptions
Dispensed in the U.S.

89%

Source: 2017 Association for Accessible Medicines Generic Drug Access & Savings in the U.S. report

**UK 83%** 

**Germany 81%** 

Canada 73%

**OEDC 52%** 

France 30%

Japan 34%

Source: OECD Health Statistics 2017

#### Increasing Competition Leads to Consumer Savings

Competition in the market and expiring patents produce substantial savings on prescription drugs. In fact, new competition from generic and biosimilar drugs will reduce prescription drug spending by \$143.5 billion (between 2017 and 2021).

# Patent Expirations Driving Savings in Prescription Drugs Over Next Five Years



Source: IQVIA, "Outlook for Global Medicines through 2021



## How Hospitals and Insurers Impact Patients' Prescription Drug Costs

Hospitals mark up the cost of medicines — significantly



500%

Average markup of drugs by hospitals

**BEFORE** 

price negotiations with payers

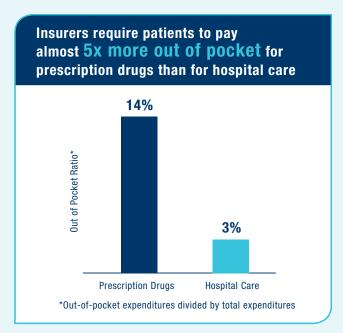
250%

Average markup of drugs by hospitals

**AFTER** 

price negotiations with payers

Source: Analysis by the Moran Company of 20 medicines from a range of therapeutic classes, October 2017



Source: Centers for Medicare & Medicaid Services, National Health Expenditure Data, December 2018